

Twin Triplexer 1695-2690/3400-3800/5150-5925 MHz

- New Combining Solution for 3.5 and 5.8 GHz unlicensed Bands
- New 4.3-10 connectors for improved PIM performance and size reduction
- dc/AISG pass-through on low frequency ports

Product Classification

Product Type Triplexer

General Specifications

Color Gray
Modularity 2-Twin

Mounting Pipe HardwareBand clamps (2)RF Connector Interface4.3-10 FemaleRF Connector Interface Body StyleLong neck

Dimensions

 Height
 225 mm | 8.858 in

 Width
 145 mm | 5.709 in

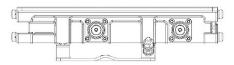
 Depth
 41 mm | 1.614 in

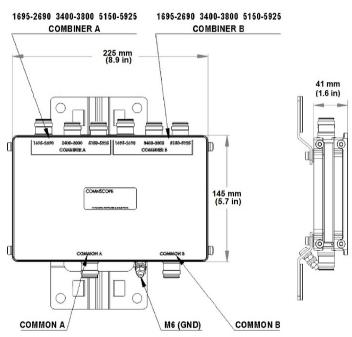
 Ground Screw Diameter
 6 mm | 0.236 in

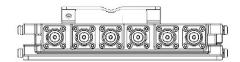
 Mounting Pipe Diameter Range
 40-160 mm

Outline Drawing









Electrical Specifications

Impedance 50 ohm

Electrical Specifications, Common Port

Composite Power, RMS 150 W

Electrical Specifications, dc Power/Alarm

dc/AISG Pass-through MethodFactory setdc/AISG Pass-through PathBranch 1Lightning Surge Current5 kA

Lightning Surge Current Waveform 8/20 waveform

Page 2 of 4



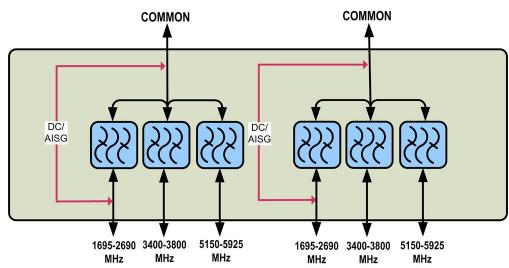
Electrical Specifications

| Sub-module | 1 2 | 1 2 | 1 2 |
|------------------|---|---------------------|--|
| Branch | 1 | 2 | 3 |
| Port Designation | 1695-2690MHz | 3400-3800MHz | 5150-5925MHz |
| License Band | AWS 1700, Band Pass AWS 2000, Band Pass DCS 1800, Band Pass IMT 2100, Band Pass IMT 2600, Band Pass PCS 1900, Band Pass WCS 2300, Band Pass TDD 1900, Band Pass TDD 2000, Band Pass TDD 2300, Band Pass TDD 2300, Band Pass | TDD 3500, Band Pass | LAA 5000, Band Pass TDD 5000, Band Pass |

Electrical Specifications, Band Pass

| Frequency Range, MHz | 1695-2690 | 3400-3800 | 5150-5925 |
|--------------------------------|-------------------|-------------------|-------------------|
| Insertion Loss, typical, dB | 0.2 | 0.2 | 0.2 |
| Total Group Delay, maximum, ns | 2 | 4 | 4 |
| Return Loss, typical, dB | 20 | 20 | 20 |
| Isolation, typical, dB | 40 | 40 | 40 |
| Input Power, RMS, maximum, W | 100 | 10 | 10 |
| Input Power, PEP, maximum, W | 1000 | 100 | 100 |
| 3rd Order PIM, typical, dBc | -161 | -161 | -161 |
| 3rd Order PIM Test Method | 2 x 20 W CW tones | 2 x 20 W CW tones | 2 x 20 W CW tones |

Block Diagram



Page 3 of 4

Environmental Specifications

Operating Temperature $-40 \, ^{\circ}\text{C} \text{ to } +65 \, ^{\circ}\text{C} \, (-40 \, ^{\circ}\text{F to } +149 \, ^{\circ}\text{F})$

Relative Humidity 5%-100%

Corrosion Test Method IEC 60068-2-11, 30 days

Ingress Protection Test Method IEC 60529:2001, IP67

Packaging and Weights

Included Mounting hardware

Mounting Hardware Weight 0.6 kg | 1.323 lb

Volume 1.3 L

Weight, without mounting hardware 2.6 kg | 5.732 lb

Regulatory Compliance/Certifications

Agency Classification

ISO 9001:2015 Designed, manufactured and/or distributed under this quality management system

